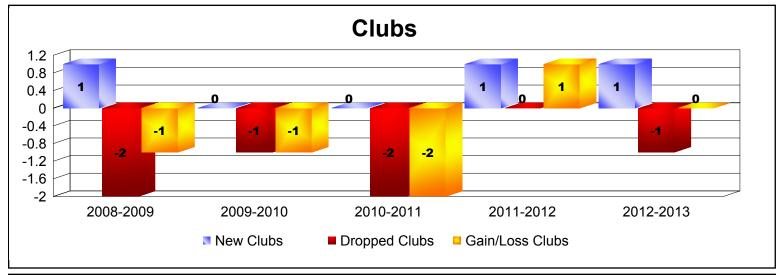
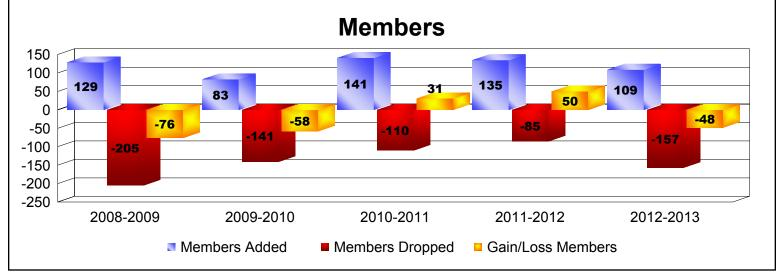
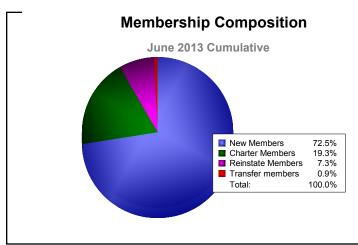
District 310 B

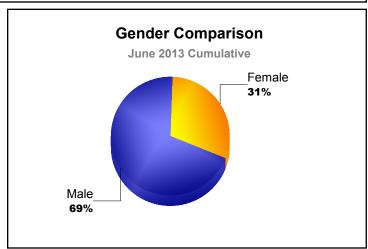
As of June 2013 Cumulative

Year	New Clubs	Dropped Clubs	Gain/ Loss Clubs	New Members	Charter Members	Reinstate Members	Transfer Members	Total Member Added	Total Members Dropped	Gain/ Loss Members
2008-2009	1	-2	-1	88	24	13	4	129	-205	-76
2009-2010	0	-1	-1	76	0	6	1	83	-141	-58
2010-2011	0	-2	-2	99	0	32	10	141	-110	31
2011-2012	1	0	1	97	31	3	4	135	-85	50
2012-2013	1	-1	0	79	21	8	1	109	-157	-48
Average	1	-1	-1	88	15	12	4	119	-140	-20









MBR0065 Page 1 of 1 9/12/2013 11:19:17AM